

Market Movement from 24th Mar 2025 to 29th Mar 2025.

- NY futures experienced a relief rally driven by strong shipments and short covering. As a result, NY may close the week with a gain of 163 points week-over-week.
- U. S. Export Sales were close to one lakh bales, and the current commitment is nearing the target. As a result, any additional sales will be carried forward to the next year. Shipments have been robust, making it likely that the USDA's target of 11 million bales will be achieved. This indicates strong market demand in the high sixty range, suggesting that the target can be met without significant contributions from China.

U. S. Export Sales	Running Bales (494 lbs)	Statical Bales (480 lbs)	Target	Remaining RB	Remaining SB	Require SB average per week	Require RB average per week
Commitments	1,06,83,246	1,09,94,841	1,10,00,000	5,013	5,159	287	279
Shipments	62,52,427	64,34,789	1,10,00,000	44,35,832	45,65,211	2,53,623	2,46,435

 In the latest U. S. Export Sales Report for the week ending 20-Mar-2025, U.S. cotton export sales saw a total of 1,04,400 bales for the 2024-2025 marketing year, with net upland sales reaching 84,400



GUJCOT TRADE ASSOCIATIONWEEKLY REPORT29-Mar-2025

bales and net Pima sales at 20,000 bales. Shipments remained strong, with upland shipments totaling 3,93,400 bales and Pima shipments at 11,900 bales. For the 2025-2026 marketing year, net upland sales were recorded at 41,600 bales, while no new Pima sales were reported. The overall market activity reflects steady demand, with significant shipments supporting ongoing export momentum.

- The Gujcot Spot Rate remained stable at 53,400 on Monday and Tuesday before slightly dipping to 53,350 on Wednesday. It then showed a gradual upward trend, reaching 53,450 on Thursday, 53,550 on Friday, and 53,750 on Saturday. The market reflected steady movements with minor fluctuations, indicating balanced demand and supply dynamics.
- The Indian physical market remains steady, providing no clear direction. Due to the financial year-end, market yards have been closed for an extended period.



- After strong sales at the beginning, CCI is now struggling to find buyers at the current rate. To achieve its April sales target, CCI will need to make additional efforts. Mill buying has slowed down at the current level.
- During this week, the Indian basis remained between 12.41 and 14.29.
- A strong Indian rupee has made the basis costly, but steady Indian physical demand and an upward NY future have narrowed the basis compared to last week.
- This week, the USD-INR exchange rate exhibited slight fluctuations. It started at 85.64 on Monday and saw a marginal increase to 85.75 on Tuesday. On Wednesday, the rate dipped slightly to 85.70 before rising again to 85.78 on Thursday. By Friday, the exchange rate declined to 85.47, marking the lowest point of the week. Overall, the currency pair showed minor volatility with a downward trend towards the end of the week.
- Hope for best



Global

US Weekly Export Sales

- Net sales of UPLAND totaling 84,400 RB for 2024-2025 were down 17 percent from the previous week and 57 percent from prior 4-week average. the Increases primarily for Pakistan (35,300 RB, including decreases of 900 RB), Vietnam (18,900 RB, including 6,400 RB switched from China, 800 RB switched from South Korea, and 200 RB switched from Japan), Turkey (16,900 RB), Bangladesh (14,600 RB, including decreases of 100 RB), and Thailand (9,600 RB), were offset bv reductions for China (27,000 RB), Mexico (2,800 RB), El Salvador (100 RB), and Guatemala (100 RB).
- Net UPLAND sales of 41,600 RB for 2025-2026 were reported for Malaysia (17,600 RB), Thailand (12,300 RB), Honduras 🖵

US Export Sales	20-Mar-2025			
Marketing Year 2024-25				
Upland Gross Sales	1,09,800			
Cancellation	25,400			
Net Upland Sales	84,400			
PIMA Gross Sales	21,300			
Cancellation	1,300			
Net PIMA Sales	20,000			
Total Gross Sales	1,31,100			
Total Cancellation	26,700			
Total Net Sales	1,04,400			
Shipm	ents			
UPLAND	3,93,400			
PIMA	11,900			
Total Shipment	4,05,300			
Marketing Ye	ear 2025-26			
Net Upland Sales	41,600			
Net PIMA Sales	0			
Total Net Sales	41,600			

(7,500 RB), Mexico (2,600 RB), and Japan (1,600 RB).

- UPLAND Exports of 3,93,400 RB were up 12 percent from the previous week and 16 percent from the prior 4-week average. The destinations were primarily to Vietnam (1,14,900 RB), Turkey (69,400 RB), Pakistan (68,100 RB), Mexico (23,700 RB), and India (19,400 RB).
- Net sales of PIMA totaling 19,900 RB for 2024-2025 were down 25 percent from the previous week, but up 25 percent from the prior 4-week average. Increases primarily for Vietnam (13,100 RB), India (4,500 RB), Thailand (1,300 RB), Pakistan (1,200 RB), and Italy (400 RB), were offset by reductions for China (1,300 RB).
- PIMA Exports of 11,900 RB were down 29 percent from the previous week, but up 26 percent from the prior 4-week average. The destinations were primarily to China (4,100 RB), Peru (2,400 RB), Vietnam (1,300 RB), Pakistan (1,200 RB), and India (1,100 RB).



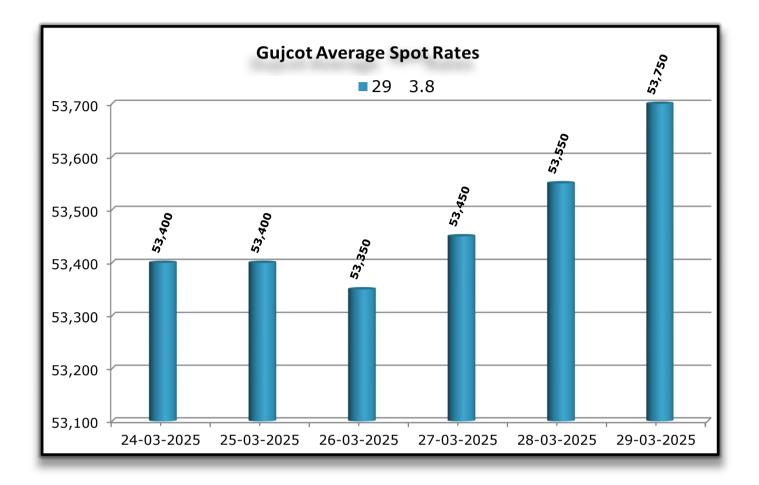
	Gujarat Spot Rate Weekly Changes							
Variety	Staple Length	Mic. 22-03-202	22-03-2025	29-03-2025	Change	Change (in Per.) W/W		
					W/W			
Shankar 6	29mm	3.8	53,500	53,750	250	0.47%		
V-797	V-797 13% Trash		35,550	36,700	1,150	3.13%		
MCX Spot Rat	MCX Spot Rate			53,500	-60	-0.11%		
USD-INR Exch	nange		85.97	85.47	-0.50	-0.59%		

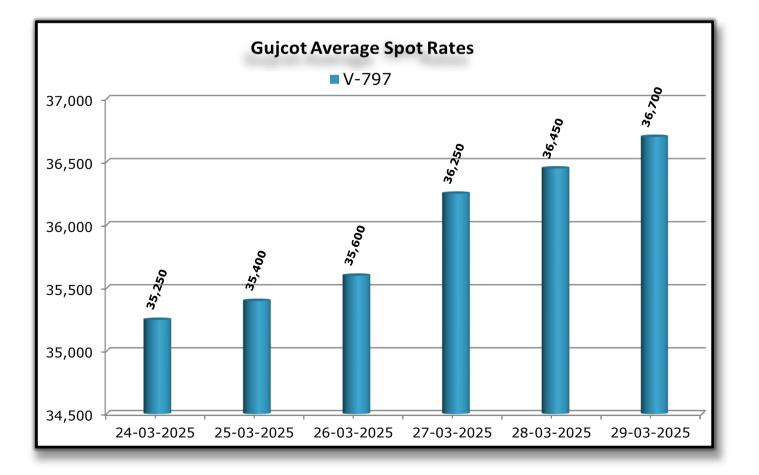
Average Rate of Last week						
Mariaha		N 41-	Price	Range		
Variety	Staple Length	Mic.	Low	High	Average Of 6 Days	
Shankar 6	29	3.8	53,350	53,750	53,483	
Shankar 6	28.5	3.7	No Quote	No Quote	No Quote	
Shankar 6	28	3.6	No Quote	No Quote	No Quote	
Shankar 6	27	3.2	No Quote	No Quote	No Quote	
Shankar 6	26	3.0	No Quote	No Quote	No Quote	
V-797 13% Trash			35,250	36,700	35,942	
MCX Spot Rate			53,340	53,500	53,427	
USD	Exchange Rate		85.47	85.78	85.64	

Rate Of Last Week						
Date	29 3.8	V-797	MCX Spot Rate	USD-INR Exchange		
24-03-2025	53,400	35,250	53,460	85.64		
25-03-2025	53,400	35,400	53,360	85.75		
26-03-2025	53,350	35,600	53,340	85.70		
27-03-2025	53,450	36,250	53,400	85.78		
28-03-2025	53,550	36,450	53,500	85.47		
29-03-2025	53,750	36,700	53,500	85.47		

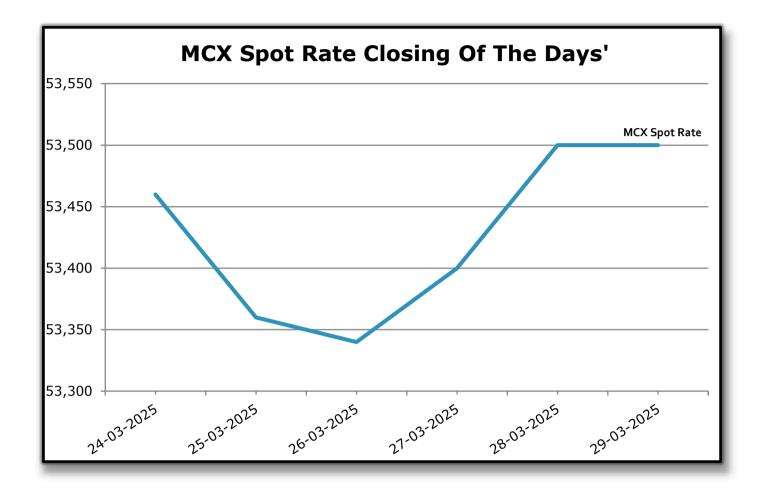


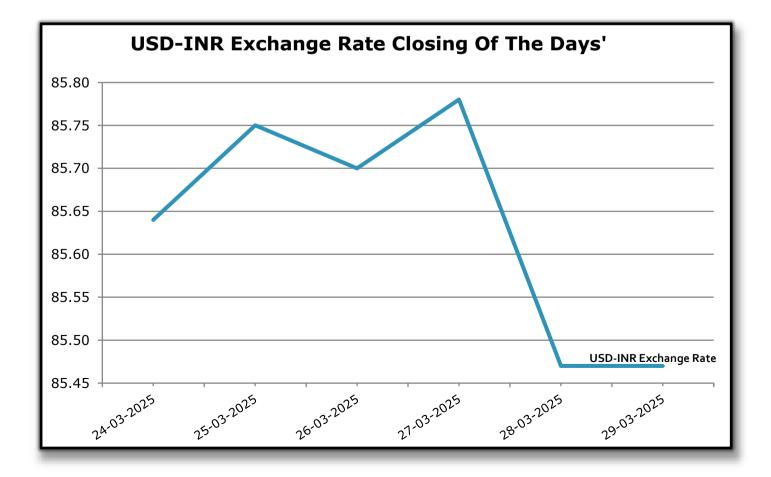
GUJCOT TRADE ASSOCIATION WEEKLY REPORT 29-Mar-2025



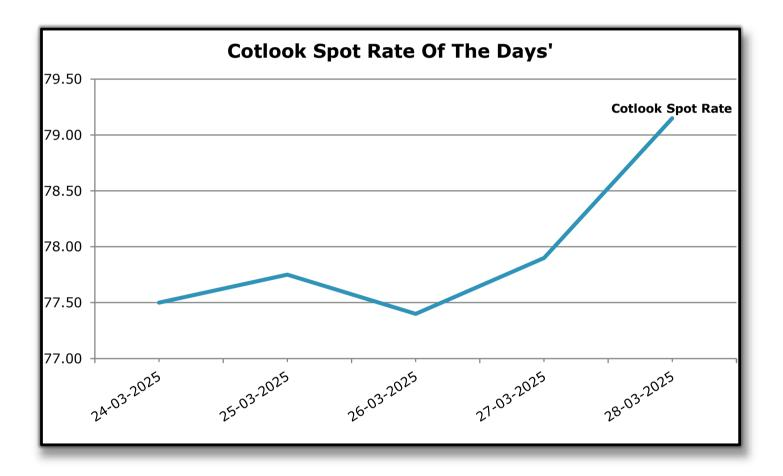




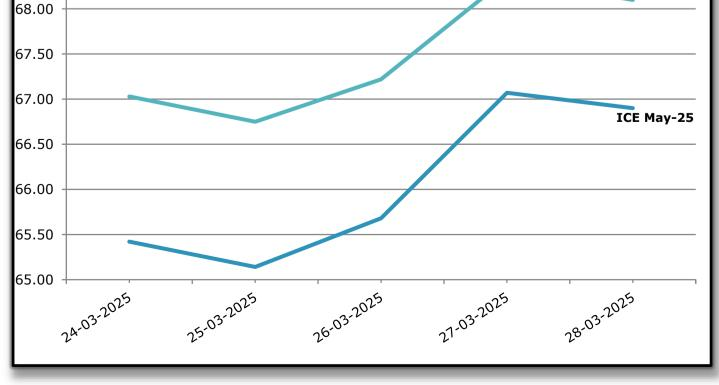




Foreign Indices						
Dete	Cotlook	I	CE			
Date	Spot Rate	May-25	Jul-25			
24-03-2025	77.50	65.42	67.03			
25-03-2025	77.75	65.14	66.75			
26-03-2025	77.40	65.68	67.22			
27-03-2025	77.90	67.07	68.34			
28-03-2025	79.15	66.90	68.10			



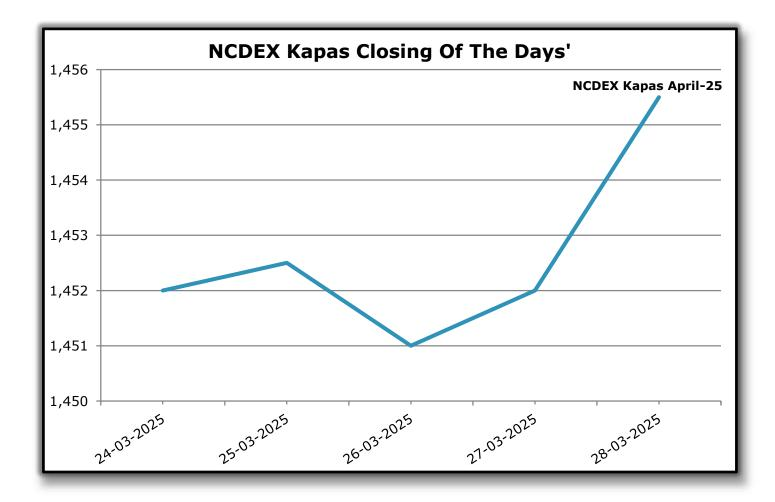




www.gujcot.com



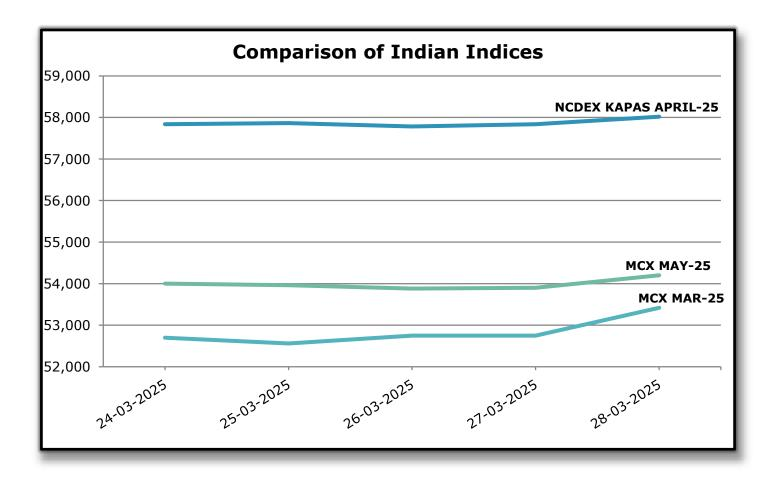
Indian Indices				
Date	NCDEX Kapas			
Date	April-25			
24-03-2025	1,452.00			
25-03-2025	1,452.50			
26-03-2025	1,451.00			
27-03-2025	1,452.00			
28-03-2025	1,455.50			





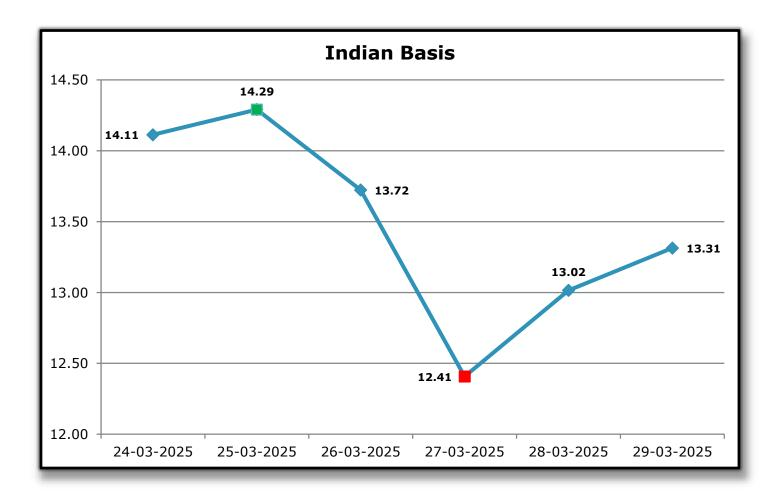
Indian Indices in Candy Rate						
Dete	NCDEX Kapas	MCX				
Date	April-25	Mar-25	May-25			
24-03-2025	57,837	52,700	54,000			
25-03-2025	57,863	52,560	53,960			
26-03-2025	57,785	52,750	53,880			
27-03-2025	57,837	52,750	53,900			
28-03-2025	58,020	53,420	54,200			

Remark :- For NCDEX Kapas we have taken seed rate 600/20 Kg to convert in Candy.





Indian Basis						
DATE	29 MM	USD-INR	CENTS/LB	ICE MAY	BASIS	
24-03-2025	53,400	85.64	79.53	65.42	14.11	
25-03-2025	53,400	85.75	79.43	65.14	14.29	
26-03-2025	53,350	85.70	79.40	65.68	13.72	
27-03-2025	53,450	85.78	79.48	67.07	12.41	
28-03-2025	53,550	85.47	79.92	66.90	13.02	
29-03-2025	53,750	85.47	80.21	66.90	13.31	





IN THE WEEK AHEAD

- Next week is a big week for the cotton market. USDA will release the Prospective Plantings report on Monday, March 31, at 11:00 AM CST. This report is pivotal because its estimate will be used to forecast production for the May and June WASDE reports. The average analyst estimate for the report is 9.9 million acres, which is higher than the National Cotton Council's estimate of 9.6 million acres and USDA's estimate from the Ag Outlook Forum of 10 million acres.
- There are many economic headline risks in the coming days. The March unemployment number will be released on April 4, and tariff policy and impacts will continue to be monitored.

One stop solution for all cotton related reports and information.

Visit <u>https://www.gujcot.com</u>. It's updated every day in real time.

You can view

- Gujarat Daily Spot Rate at 5:30 pm and Historical Data
- Gujarat Latest Pressing Report and Historical Data
- Cotton Advisory Board Balance sheet and Area, Production, Yield reports from cotton season 1991-1992 to till date estimate available from Menu->Reports
- All Historical Gujcot Weekly Reports Menu->Reports
- All India Cotton Sowing data
- Gujarat Cotton Sowing District wise Report
- US Export Sales Report
- US Crop Progress Report
- International Cotton Indices and Spot Rates.
- USDA WASDE Report
- ICE Cotton On Call Report
- And All other National & International reports and upcoming events

Report Sponsors:

Click on Sponsor's Logo to visit Sponsor's Website







ANSH EXPORTS AXITA COTTON

Report prepared by

Kalpesh Patel

Manager

Gujcot Trade Association